



Welcome to Smartech

Smartech – Creators of vertically moving doors, windows, and walls. Premium-built systems that are fully customized to open spaces that feel just right for you! Now manufacturing premium mirrors that effortlessly augment both indoor and outdoor areas. Create the perfect aura of opulence when decorating your home with Smartech's new Arizona Mirror. The new Arizona Mirror will transform your home or outdoor space and will lend an air of elegance and sophistication to your home. Using only the highest quality of materials sourced from reputable Australian suppliers.

We take pride in all the products we manufacture ensuring you get the very best product that is made to last for many years to come. All Smartech products are designed and manufactured in Australia to Australia's highest standards.

Smartech offer high quality and technically superior products, excellent consulting service, technical know-how as well as an uncompromising focus on design, safety, and convenience.



Smartech Mirror Range

Minimal and contemporary, our design encompasses a sleek frame and gleaming glass that reflects light beautifully across the room. With a collection of classic neutral finishes to choose from, Smartech's mirror range elegantly complements any palette.

Reveal space with a Smartech mirror, the newest addition to enhance your area's aesthetic.

Features

Robust aluminium frame with durable stainless steel components

Specially designed for both indoor and outdoor applications

Extensive range of sizes

Effortless mounting system

Horizontal or vertical installation orientation

Size and Weight Specifications					
Height	Width	Depth*	Weight		
840mm	1400mm	120mm	33.5kg		
840mm	1600mm	120mm	38kg		
840mm	1800mm	120mm	43kg		
840mm	2000mm	120mm	47.5kg		
1600mm	1400mm	120mm	63kg		
1600mm	1600mm	120mm	72kg		
1600mm	1800mm	120mm	81.5kg		
1600mm	2000mm	120mm	90.5kg		

^{*}Please note that optional wall bracket accessory adds an additional 10mm to total depth of 130mm





Frame and Fittings

Engineered using the same signature Smartech aluminium frames as our garage doors, you can be assured that mirror panel is 6mm thick and affords our mirror range embodies the superior quality that underlies all Smartech products.

Internal stainless steel corner stake plates to hold the frame together. Sturdy and constructed to last, the frame is fastened with special mono bolt rivets that are designed to never come loose.

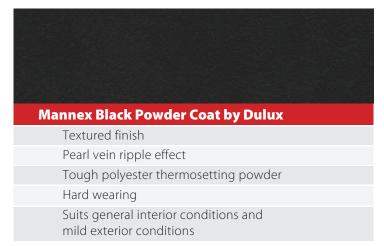
Held securely in place by double sided adhesive and neoprene rubber, the crystal clear reflection.

Designed to withstand the elements, our mirrors can be installed in all sorts of internal and external settings. For application in corrosive coastal environments please inform our specialist team – a super durable polyester thermosetting powder coating will be used to ensure longevity.

Finishing Options

Choose from our selection of classic finishes to suit any aesthetic and environment.





Ap	pliance White Powder Coat by Dulux
	Solid colour
	Advanced super durable polyester thermosetting powder
	Extremely hard wearing
	Suits general and moderate interior conditions
	and mild, severe and tropical exterior conditions

We also offer a customised service for our mirrors. Therefore, if you know the colour and size you like, please contact our customer service team for a quote.



Installation

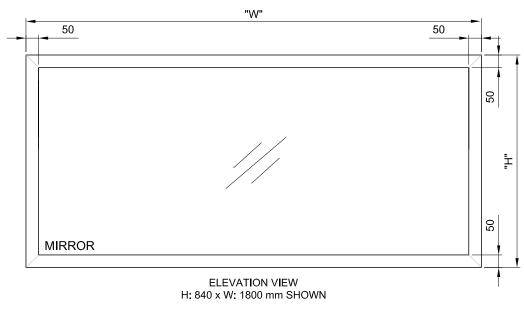
Smartech has developed an effortless installation system. We offer an optional wall bracket accessory that makes mounting mirrors a breeze.

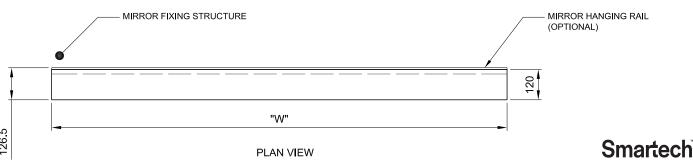
The aluminium mounting system allows a rail on the back of the mirror to simply hook over the corresponding wall bracket. Holes are pre-drilled in the wall bracket at 450mm spacings* and screws are supplied.

*Please note that standard 450mm spacings are based on standard internal walls of a house. Pre-drilled holes and rail length can be customised depending on the application. Please advise our expert team of engineers to discuss your requirements.

Size and Weight Specifications					
Height	Width	Depth*	Weight		
840mm	1400mm	120mm	33.5kg		
840mm	1600mm	120mm	38kg		
840mm	1800mm	120mm	43kg		
840mm	2000mm	120mm	47.5kg		
1600mm	1400mm	120mm	63kg		
1600mm	1600mm	120mm	72kg		
1600mm	1800mm	120mm	81.5kg		
1600mm	2000mm	120mm	90.5kg		

^{*}Please note that optional wall bracket accessory adds an additional 10mm to total depth of 130mm







Explore the Smartech Experience

As we are in the business of the entire building envelope, there is a Smartech solution for almost any aperture you can imagine. To explore the entire collection please visit our website https://www.smartechdoorsystems.com.au or don't hesitate to call - our expert team would love to discuss and deliver your dream outcome.

We deliver all our premier mirrors daily to Melbourne, Sydney, Adelaide, Brisbane, Perth, Hobart, NT as well as regional Australia.

Please feel free to contact our Customer Service department on (03) 9747 9233 with any questions about our range of mirrors or any other Smartech product.

The system in the picture above: Smartech Arizona Mirror



Available at:

Smartech Door Systems

42 Paraweena Drive Truganina Vic 3029 Australia +61 3 9747 9233 sales@smartechdoorsystems.com.au

smartech door systems. com. au